

# 22-23 Climate Survey for Parents/Guardians

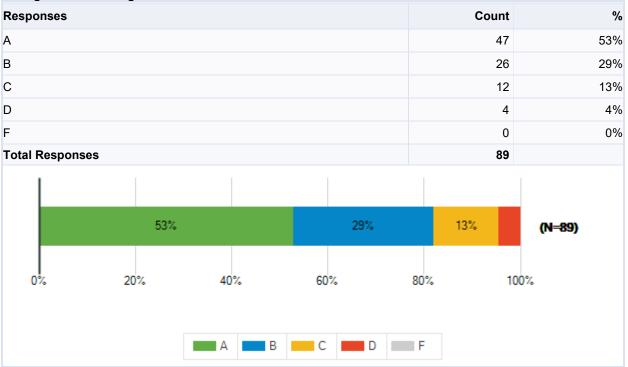
Survey Results

**Ryon Middle School** 

Lamar Consolidated ISD February 1 - 22, 2023



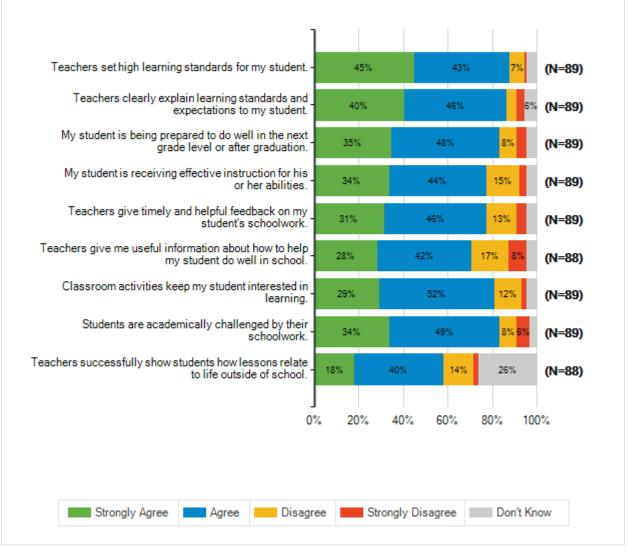
Students receive grades of A, B, C, D or F to report the quality of their work. What grade would you give the overall quality of the education at your student's school? On this scale, A represents outstanding, C is average and F is failing.



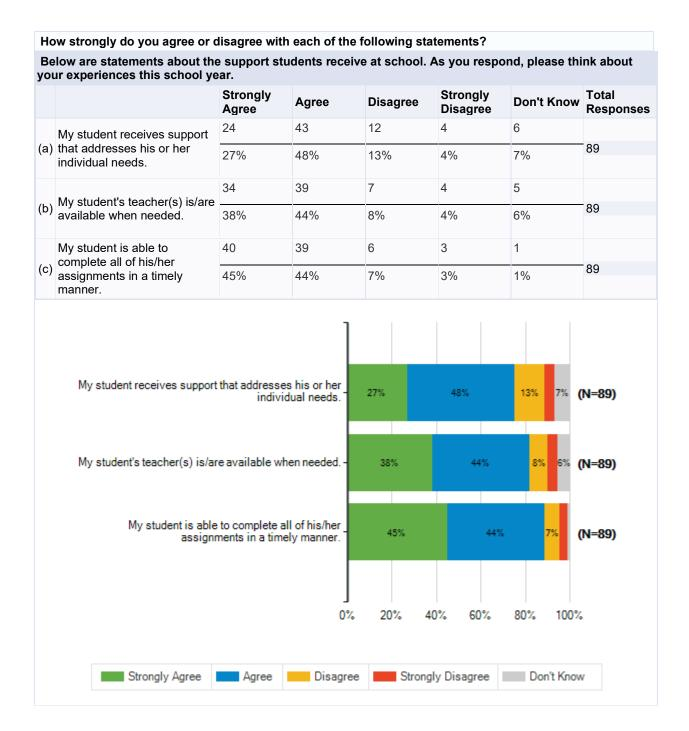
#### How strongly do you agree or disagree with each of the following statements?

Below are statements about the quality of education your student receives at this school. As you respond, please think about your experiences this school year.

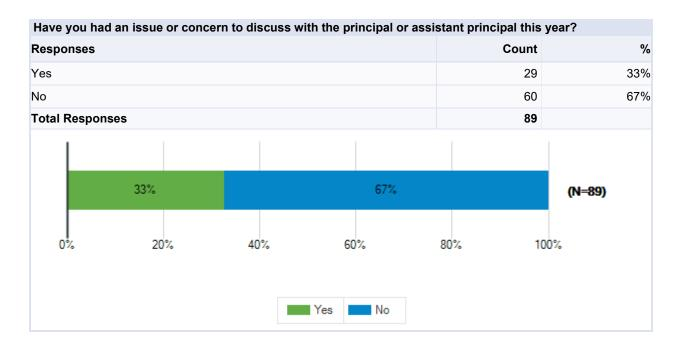
		Strongly Agree	Agree	Disagree	Strongly Disagree	Don't Know	Total Responses
	Teachers set high learning	40	38	6	1	4	
(a)	standards for my student.	45%	43%	7%	1%	4%	89
	Teachers clearly explain	36	41	4	3	5	
(b)	learning standards and expectations to my student.	40%	46%	4%	3%	6%	89
	My student is being prepared	31	43	7	4	4	
(c)	to do well in the next grade level or after graduation.	35%	48%	8%	4%	4%	89
	My student is receiving	30	39	13	3	4	
(d)	effective instruction for his or her abilities.	34%	44%	15%	3%	4%	89
	Teachers give timely and	28	41	12	4	4	
(e)	helpful feedback on my student's schoolwork.	31%	46%	13%	4%	4%	89
	Teachers give me useful	25	37	15	7	4	
(f)	information about how to help my student do well in school.	28%	42%	17%	8%	5%	88
		26	46	11	2	4	
(g)	Classroom activities keep my student interested in learning.	29%	52%	12%	2%	4%	89
	Students are academically	30	44	7	5	3	
(h)	challenged by their schoolwork.	34%	49%	8%	6%	3%	89
	Teachers successfully show	16	35	12	2	23	
(i)	students how lessons relate to life outside of school.	18%	40%	14%	2%	26%	88



		Strongly Agree	Agree	Disagree	Strongly Disagree	Don't Know	Total Responses
	There is a teacher, counselor, or other staff member to	36	35	7	4	7	
(a)	whom my student can go to for help with a school problem.	40%	39%	8%	4%	8%	89
	There is a teacher, counselor, or other staff member to	29	33	6	5	15	
	whom my student can go to for help with a personal problem.	33%	38%	7%	6%	17%	88
	Students receive the support they need to prepare for the	22	37	14	2	13	
(c)	next grade level/life after high school.	25%	42%	16%	2%	15%	88
<i>(</i> 1)	This school offers students a	18	28	21	11	11	- 0.0
d) variety of extracurricular activities.		20%	31%	24%	12%	12%	89
	There is a teacher, counsel to whom my student can go	lor, or other st to for help wi	aff member th a school - problem.	40%	39%	8% 8% (	N=89)
	There is a teacher, counsel to whom my student can go to			33%	38%	7%6% 17% <b>(</b>	N=88)
	Students receive the suppor the next grade le	t they need to vel/life after h	prepare for igh school.	25%	42%	16% 15% <b>(</b>	N=88)
	This school o	ffers students extracurricula		20% 31	% 24%	12% 12% (	N=89)
			[				
			0%	s 20% 4	0% 60%	80% 100%	



		Strongly Agree	Agree	Disagree	Strongly Disagree	Don't Know	Total Responses
	The principal and assistant	16	31	17	19	6	
a)	principal(s) make decisions that are in the best interests of all students.	18%	35%	19%	21%	7%	89
	The principal and assistant principal(s) clearly	18	32	15	19	5	
b)	communicate the school's goals for the upcoming school year.	20%	36%	17%	21%	6%	89
	The principal and assistant principal(s) are visible on	22	29	4	5	28	
(c)	campus throughout the school day.	25%	33%	5%	6%	32%	88
	The principal and assistant	24	35	4	4	21	
d)	principal(s) are visible at school events.	27%	40%	5%	5%	24%	88
	The principal and as decisions that are The principal and ass	in the best in	terests of all - students.	18% 351	6 19%	21% 7% (	N=89)
	communicate the school	's goals for th	he upcoming - school year.	20% 3	5% <mark>17%</mark>	21% 6% (	N=89)
	The principal and assista on campus th	nt principal (s roughout the	s) are visible school day.	25%	33% 6%	32% (	N=88)
	The principal and assista		s) are visible hool events.	27%	40%	24% (	N=88)

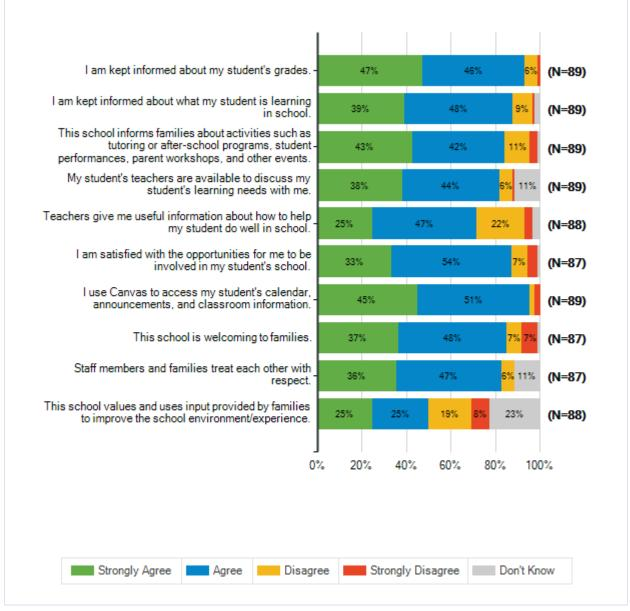


	lbsp						
vvr	nen you have had an issue o	Strongly Agree	Agree	Disagree	Strongly Disagree	Don't Know	, Total Responses
		7	10	6	4	1	
(a)	he or she was available to talk to you.	25%	36%	21%	14%	4%	28
	he or she was courteous	6	9	7	4	1	
b)	and listened to your concerns.	22%	33%	26%	15%	4%	27
	he or she responded to	7	11	4	4	1	
(c)	your concerns in a professional manner.	26%	41%	15%	15%	4%	27
	he or the reached your	4	8	5	7	3	
(d)	he or she resolved your concerns.	15%	30%	19%	26%	11%	27
							(1 20)
	he or she wa	as available to	o talk to you	25%	36% 2	21% 14%	(N=28)
	he or she was court	teous and liste	ened to your _ concerns.	22% 3	3% 26	% 15%	(N=27)
	he or she respon	ided to your o	oncerns in a				
		professio	nal manner.	26%	41%	15% 15%	(N=27)
	he or sh	e resolved yo	ur concerns	15% 30%	19%	26% 11%	(N=27)
			] 0%	\$ 20% 4	40% 60%	80% 100%	6

#### How strongly do you agree or disagree with each of the following statements?

Below are statements about the relationship between you and your student's school. As you respond, please think about your experiences this school year.

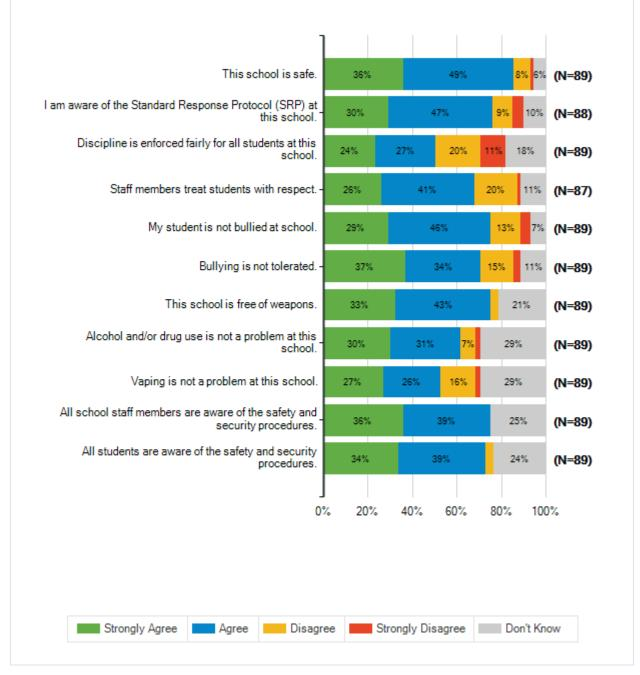
		Strongly Agree	Agree	Disagree	Strongly Disagree	Don't Know	Total Responses
	I am loopt informed about mus	42	41	5	1	0	
(a)	I am kept informed about my student's grades.	47%	46%	6%	1%	0%	89
	I am kept informed about	35	43	8	1	2	
(b)	what my student is learning in school.	39%	48%	9%	1%	2%	89
	This school informs families about activities such as tutoring or after school	38	37	10	3	1	
(c)	tutoring or after-school programs, student performances, parent workshops, and other events	43%	42%	11%	3%	1%	89
	My student's teachers are	34	39	5	1	10	
(d)	available to discuss my student's learning needs with me.	38%	44%	6%	1%	11%	89
	Teachers give me useful	22	41	19	3	3	
(e)	information about how to help my student do well in school.	25%	47%	22%	3%	3%	88
	I am satisfied with the	29	47	6	4	1	
(f)	opportunities for me to be involved in my student's school.	33%	54%	7%	5%	1%	87
	I use Canvas to access my	40	45	2	2	0	
(g)	student's calendar, announcements, and classroom information.	45%	51%	2%	2%	0%	89
	<b>-</b>	32	42	6	6	1	
(h)	This school is welcoming to families.	37%	48%	7%	7%	1%	87
		31	41	5	0	10	
(i)	Staff members and families treat each other with respect.	36%	47%	6%	0%	11%	87
	This school values and uses input provided by families to	22	22	17	7	20	
(j)	improve the school environment/experience.	25%	25%	19%	8%	23%	88



How strongly do you agree or disagree with each of the following statements?

Below are statements related to safety and behavior. As you respond, please think about your experiences this school year.

		Strongly Agree	Agree	Disagree	Strongly Disagree	Don't Know	Total Responses
		32	44	7	1	5	
(a)	This school is safe.	36%	49%	8%	1%	6%	89
	I am aware of the Standard	26	41	8	4	9	
b)	Response Protocol (SRP) at this school.	30%	47%	9%	5%	10%	88
		21	24	18	10	16	
(c)	Discipline is enforced fairly for all students at this school.	24%	27%	20%	11%	18%	89
	Staff members treat students	23	36	17	1	10	
d)	with respect.	26%	41%	20%	1%	11%	87
		26	41	12	4	6	
e)	My student is not bullied at school.	29%	46%	13%	4%	7%	89
		33	30	13	3	10	
(f)	Bullying is not tolerated.	37%	34%	15%	3%	11%	89
	This school is free of	29	38	3	0	19	
(g)	weapons.	33%	43%	3%	0%	21%	89
	Alcohol and/or drug use is not	27	28	6	2	26	
(h)	a problem at this school.	30%	31%	7%	2%	29%	89
	Vaping is not a problem at	24	23	14	2	26	
(i)	this school.	27%	26%	16%	2%	29%	89
	All school staff members are	32	35	0	0	22	
(j)	aware of the safety and security procedures.	36%	39%	0%	0%	25%	89
	All students are aware of the	30	35	3	0	21	
(k)	safety and security procedures.	34%	39%	3%	0%	24%	89



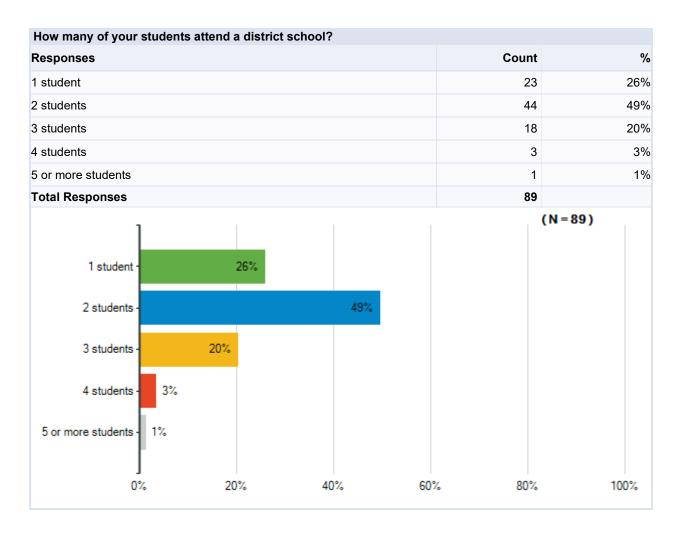
		Strongly Agree	Agree	Disagree	Strongly Disagree	Don't Know	Total Responses
		40	36	8	2	3	
a)	My student's school is clean.	45%	40%	9%	2%	3%	89
	My atudant has the resources	36	43	5	1	4	
c)	My student has the resources needed for classes.	40%	48%	6%	1%	4%	89
	My student's school is well- maintained, with working air	42	41	3	0	3	
	conditioning and heat, adequate lighting, and well- kept grounds.	47%	46%	3%	0%	3%	89
	му	student's sch	oor is clean	45%	40%	9% (	N=89)
	My student has the resou	irces needed	for classes	40%	48%	<mark>6%</mark> (	N=89)
	My student's school is well- air conditioning and he	at, adequate	with working lighting, and - ept grounds.	47%	46	% (	N=89)
			02	· 20% 4	40% 60%	80% 100%	

Culture and ClimateThinking about Ryon Middle School , how strongly do you agree or disagree with each of the following statements?

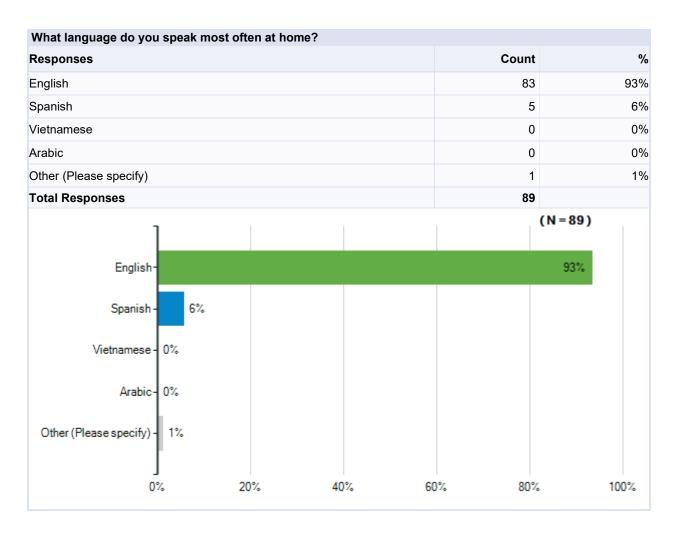
Culture and ClimateThinking about Ryon Middle School , how strongly do you agree or disagree with each of the following statements?

		Strongly Agree	Agree	Disagree	Strongly Disagree	Don't Know	Total Responses
	School leaders and staff at my student's school are	31	39	2	1	15	
(a)	welcoming to families of all cultures.	35%	44%	2%	1%	17%	88
	School leaders and staff at my student's school are	30	37	2	1	18	
(b)	welcoming to families of all economic backgrounds.	34%	42%	2%	1%	20%	88
	School leaders and staff at my student's school are	29	40	2	1	16	
(c)	welcoming to families of all races/ethnicities.	33%	45%	2%	1%	18%	88
	School leaders and staff at my student's school are	29	36	1	2	20	
(d)	welcoming to families of all religions.	33%	41%	1%	2%	23%	-88
	School leaders and staff at my student's school are	30	33	0	1	24	
(e)	welcoming to families who speak languages other than English.	34%	38%	0%	1%	27%	-88
	School leaders and staff a welcoming	at my student's to families of a	school are _ Il cultures.	35%	44%	17%	(N=88)
	School leaders and staff a	at my student's	school are	35%	44%	17%	(N=88)
	School leaders and staff a welcoming to families of a	at my student's Il economic bao	school are ckgrounds.	34%	42%	20%	(N=88)
	_						
	School leaders and staff a welcoming to famili	at my student's es of all races/	school are ethnicities.	33%	45%	18%	(N=88)
	School leaders and staff a welcoming	at my student's to families of al	school are I religions.	33%	41%	23%	(N=88)
	School leaders and staff a welcoming to families who sp	at my student's beak languages	school are other than - English.	34%	38%	27%	(N=88)
			0%	20% 4	40% 60%	80% 100%	6

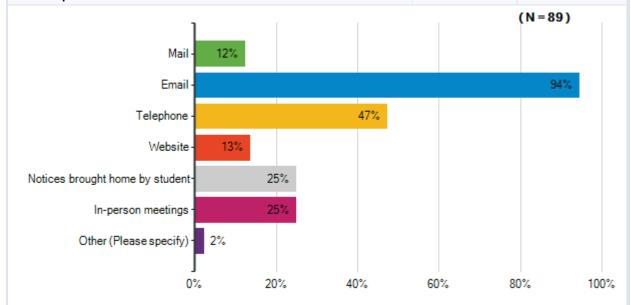
Responses				Count	%
Pre-Kindergarten				0	0%
Kindergarten				0	0%
Grade 1				0	0%
Grade 2				0	0%
Grade 3				0	0%
Grade 4				0	0%
Grade 5				0	0%
Grade 6		89	100%		
Grade 7		0	0%		
Grade 8				0	0%
Grade 9		0	0%		
		0			
Grade 10			0%		
Grade 11				0	0%
Grade 12				0	0%
Total Responses				89	89)
Pre-Kindergarten - Kindergarten - Grade 1 - Grade 2 - 0% Grade 3 - 0% Grade 4 - 0% Grade 5 - 0%					
Grade 6 - Grade 7 - 0%					100%
Grade 8 - 0%					
Grade 9 - 0%					
Grade 10 - 0%					
Grade 11 - 0%					
Grade 12 - 0%					
0%	20%	40%	60%	80%	100%



1000 ? Yes 6 7% 9	No 77 93% 75	Total Responses
7% 9	93%	
9		83
	75	
4.4.0/	10	
11%	89%	84
46	39	
54%	46%	85
15	71	
17%	83%	86
93%		(N=83)
93%		(N=83)
89%		(N=84)
	45%	(N=85)
83%		(N=86)
40% 00%	0.0% 1	00%
40% 60%	0U /o	UU /o
	46 54% 15 17% 93% 89% 89%	46 39 54% 46% 15 71 17% 83% 93% 93%



What are the best ways for the school to communicate with you about	your student's edu	cation?
Responses	Count	%
Mail	11	12%
Email	84	94%
Telephone	42	47%
Website	12	13%
Notices brought home by student	22	25%
In-person meetings	22	25%
Other (Please specify)	2	2%
Total Unique Responses	89	
Total Responses	195	



**Note:** Multiple answers per participant possible. Percentages added may exceed 100 since a participant may select more than one answer for this question.

Responses		Count	%
Email		78	88%
District All-Call system (Skylert)		0	0%
District website		0	0%
Facebook		1	1%
Twitter		0	0%
Notice brought home by student		2	2%
From another parent		6	7%
From a District employee		0	0%
Local news media (TV, radio, newspaper, website)		0	0%
Other (Please specify)		2	2%
Total Responses		89	
2	1	( N = 8	9)
Email -		88%	
District All-Call system (Skylert) - 0%			
District website - 0%			
Facebook- 1%			
Twitter 0%			
Notice brought home by student- 2%			
From another parent - 7%			
From a District employee- 0%			
Local news media (TV, radio, newspaper, website) - 0%			
Other (Please specify) - 2%			